

Procession to the site for the service of groundbreaking May. 2005



Arrival at the site for the service of groundbreaking May, 2005



Grading the site 2006



Pouring the foundation slab October, 2006



Pouring the foundation slab October, 2006



Starting the walls October, 2006



Going up
December, 2006



Building the Apse December, 2006



Arches December, 2006





January, 2007



Andrew Gould carved the columns and capitals 2006




Andrew Gould carved the columns and capitals 2006



Andrew Gould carved the columns and capitals 2006



Andrew Gould carved the columns and capitals 2006



February, 2007





Beginning the vaulted ceiling framing
March, 2007



This platform is being used for cutting out the plywood dome ribs

April, 2007



Framing the narthex ceiling
April, 2007



This is the frame which will support the dome April. 2007



The dome being framed April, 2007



The dome being lifted into place May. 2007



The dome being lifted into place May, 2007



The dome being lifted into place May. 2007



The dome in place resting on the octagonal frame May.2007



Framing the apse domes May. 2007



Framing the apse domes May. 2007




Parishioner Michael Breck framed the onion domes
May. 2007



Andrew Gould carving the corner stone




Andrew Gould installing the corner stone May, 2007



Ceiling framing June, 2007



Roof sheathing June, 2007



Copper roofing begins on the dome
June, 2007



A technical consultant from Germany shows us how to apply the plaster July. 2007



Interior concrete columns complete August, 2007



Copper roofing continues September, 2007



Laying the antique brick paving October, 2007



Blessing the central cross



The central cross reflects the sunrise while being lowered into place November, 2007





Parishioners Chuck Bates and Mark Barna install the doors they made November, 2007



Plastering the interior January, 2008



Plastering the interior January, 2008



Plastering the interior January, 2008



Plastering the interior January, 2008



Plastering the interior January, 2008



Plastering the interior January, 2008



Plastering the interior January, 2008



Preparing the smaller crosses for installation January, 2008



Preparing the smaller crosses for installation January, 2008



The cross is ready to lift

January, 2008



Installing an onion dome base January, 2008



Lifting the first onion dome January, 2008



Lifting the first onion dome January, 2008



Lifting the second onion dome January, 2008



Installing the last cross February, 2008



The whole parish turns out to install the landscaping February, 2008



An army of volunteers showed up to help nail down the floor March, 2008




Andrew Gould carves a cross into the front door March, 2008



The parts arrive for the chandeliers March, 2008



Future parishioner Rowan Sheehan helps wire the narthex chandelier March, 2008



The interior completed May, 2008



Painting the exterior August, 2008



Painting the exterior August, 2008



The exterior completed



The icons arrive
July, 2009



Building the iconostasis
July, 2009



The iconostasis nearing completion, August, 2009 See more at www.NewWorldByzantine.com